## GUIDANCE ON RESTARTING Competitive Grassroots Rugby



4

Guidance on restarting competitive grassroots rugby

AUGUST 2020

**AUGUST 2020** 

# GUIDANCE ON RESTARTING COMPETITIVE GRASSROOTS RUGBY





#### INTRODUCTION

Following Government approval for the return to competitive grassroots rugby, this document provides guidance for players, clubs, coaches, match officials, volunteers, first aiders and spectators taking part in both adult and age grade rugby.

The game can now move from Stage B to Stage C on the RFU's Return to Community Rugby Roadmap

Contact Rugby is **NOT** permitted at Stage C – full contact match play will only return when we reach Stage F on the <u>Return to Community Rugby</u> <u>Roadmap.</u>

The RFU continues to take a phased approach to enable a safe return to grassroots rugby training and match play, initially through an adapted non-contact form of the game. Stage C will focus on Ready4Rugby, a non-contact game, enabling two teams of up to 10 players to engage in training and match activity in their own club environment. Other Touch Rugby activity (including O2Touch centres) can also recommence. Further guidance on these formats can be found here: <u>Ready4Rugby</u> and <u>Touch Rugby</u>.

Those with underlying health conditions, who may be at greater risk from Covid-19, should consider the transmission risk in group activity and decide whether to return to rugby. There is no pressure for anyone to come back to training, playing, coaching or match officiating.

The UK Government social distancing guidance should be adhered to where applicable. All attendees must abide by social distancing measures, except during permitted training activity and matches, keeping a 2m distance between themselves and others where reasonably practical in and out of the sporting environment. Social distancing guidance for England can be found here. It is expected that clubs will draw up their own detailed protocols of behaviour in line with the RFU's <u>core</u> <u>values</u> and guidance detailed below in order to maintain the integrity of our sport and ensure Covid-19 adaptations are adhered to.

This document refers to current UK Government guidance for England only and is subject to change in line with current Covid-19 Alert Level, any local government lockdown restrictions that may be implemented and additional or updated UK Government guidance.

#### THE GAME CAN NOW MOVE FROM STAGE B TO STAGE C ON THE RFU'S RETURN TO COMMUNITY RUGBY ROADMAP

## BEFORE RUGBY ACTIVITY

LE



ACTION	Players	Coaches	Club Officials	Match Officials	Volunteers	First Aiders	Parents	Spectators
<b>Covid-19 Club Operational Procedures:</b> Clubs should assign an individual or a small team of people to lead on the Covid-19 procedures. They must ensure that the club has implemented appropriate measures based on the latest <u>RFU</u> and <u>Government guidance</u> , using the <u>Covid-19 Lead checklist</u> which gives examples of the tasks to be undertaken. The RFU has specific <u>Covid-19 resources</u> , including posters and templates to support communication and provide clear messaging to participants.			~					
<b>Risk Assessment:</b> Clubs should only return to rugby activity when they have undertaken risk assessments of their facilities, operating procedures and activities, and have appropriate measures in place to provide a safe environment for players, volunteers and other relevant individuals. These measures should be aligned with <u>RFU</u> and <u>Government guidance</u> . The aim is to introduce suitable control measures to reduce the risk of contracting the virus to as low a level as is 'reasonably practicable'. <u>The RFU facility reopening guidance</u> includes an example risk assessment framework and checklists to support clubs when completing the process for reopening their facilities. <u>The RFU Practical Coaching Risk</u> <u>Assessment</u> will help clubs when risk assessing their activities.			•					
<b>RFU Regulations:</b> Clubs must adhere to RFU regulations including <u>Regulation 15</u> (Age Grade Rugby) and <u>Regulation 21 (Safeguarding)</u> along with DBS checks and training of adults who are working with children. The only exception to the RFU regulations is that all training and playing activity must follow the latest Return to Community Rugby guidance (as detailed in the roadmap).			~					
<b>Age Grade Rugby:</b> The RFU recognise that for some children a return to rugby may be their first contact with peers in many months. Please visit the <u>RFU</u> . <u>Safeguarding page</u> for more information in recognising and responding to additional support that may be required. Clubs with age grade sections should refer to the DfE guidance on <u>protective measures for out-of-school settings</u> to set out practical steps to minimise the risk of transmission for children attending training and matches. Clubs must also work with coaches, team managers and parents or guardians to safely manage the need for social distancing especially with younger children.			~					
<b>First aid provision:</b> Clubs should ensure first aid provision continues to be in place. Additional guidance on safe first aid practice, including the use of equipment, PPE and performing specific treatment can be <u>found here.</u>			~					
<b>Insurance:</b> Clubs will be advised to check any additional insurance cover such as team or personal accident polices (other than that provided by the RFU) to confirm its validity and any changes in its compliance/terms during the pandemic. More information is available on the <u>RFU Insurance Centre pages</u> and <u>RFU Insurance FAQs</u> .			~					
<b>Test and Trace:</b> Clubs should ask participants (or where applicable parents/ guardians) to consider if their underlying health may caution against any involvement in rugby activity. Clubs should use the NHS test and trace protocols to collate the contact details of any attendees on site during training, matches and any other facility usage, including all participants and parents. Records must be kept for 21 days and used in accordance with GDPR legislation. More information is available from the NHS on 'how test and trace works' and 'maintaining records'. Clubs should decide how these records will be kept and stored, for example paper or using online format e.g. Google Docs. <u>An example template is available</u>			v					



#### **PRE-ATTENDANCE SYMPTOM CHECK & GENERAL HYGIENE**

ACTION	Players	Coaches	Club Officials	<b>Match Officials</b>	Volunteers	<b>First Aiders</b>	Parents	Spectators
Clubs should ensure all participants (and parents/guardians) are aware of good personal hygiene before, during and after activity. No one should feel pressured to return to training, playing, coaching or match officiating until they feel comfortable to do so. It should be made clear to participants that it is their own (or where applicable their parents/guardians) decision to opt in to participate in rugby activity.			~					
Before every training session and/or match, clubs should have a process in place to confirm and record that participants and parents have undertaken a self-assessment. Ideally this should be completed prior to arrival at the venue to prevent participants with symptoms coming into contact with other participants, for example an <u>online self-declaration form.</u>			~					
<b>Clubs should share changes to club operations,</b> provide clear signage and communicate regularly with all participants and parents, including making them aware/reminding them of any increased risk associated with taking part in activity and/or additional changes to previous normal practice. Clubs should also strongly advise participants to comply with public health restrictions and avoid high risk behaviour outside of the rugby setting to reduce the risk to other participants.			~					



#### **ARRIVAL AT VENUES**

The **RFU reopening facilities guidance** provides information on measures and procedures that clubs should have in place ready for the arrival of participants and others at the venue. This includes the use of <u>car parks</u>, <u>pitches</u>, <u>changing rooms</u> and toilets and is aligned to the latest Government guidance.



#### **NUMBERS ONSITE**

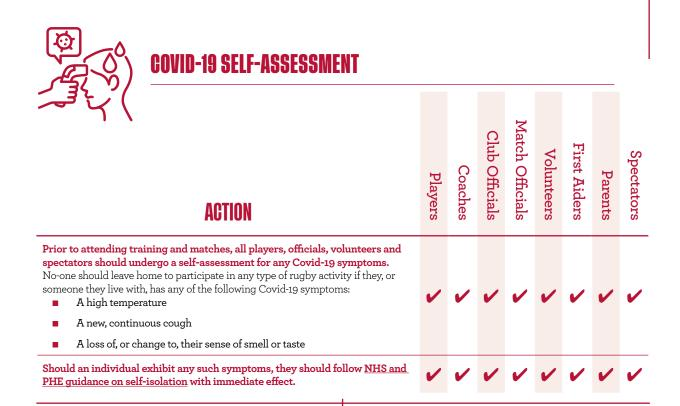
Clubs should complete an RFU Covid-19 risk assessment to help them determine the number of people allowed onsite at any one time. The actual number allowed will vary from club to club as it will be dependent on the size of each facility and the number of pitches.

As a guide, visitors should be able to remain socially distanced following standard government guidelines at all times. The only exception will be on the field of play where there can be no more than 20 members in a training group on each half of a pitch. • Clubs may want to consider staggering training sessions to accommodate numbers onsite and reduce the risk

- of transmission.
- · Clubs can use the <u>RFU reopening facilities guidance</u> to support this process and should also consider:
- o Available car parking space
- o Available access to toilet facilities
- Availability of hand washing facilities and/or sanitising stations
   Any restrictions to access points or throughways

o The impact on capacity of groups from the same household versus individual visitors






TRAVELLING TO TRAINING OR MATCHES

Clubs should encourage participants and parents to follow best practice for travel to and from venues, where possible walking or cycling should be used as an alternative mode of transport and the use of public transport should be kept to a minimum.

**People from a household or <u>support bubble</u> can travel together in a vehicle.** Wider car sharing/pooling should be limited and follow the Government's <u>safer</u> <u>travel guidance</u> when it cannot be avoided, this includes:

- All passengers should wash their hands (for at least 20 seconds) or sanitise their hands before entering and after exiting the vehicle.
- Sharing transport with the same people each time.
- Opening windows for ventilation.
- Passengers facing away from each other.
- Traveling side by side or behind other people, rather than facing them, where seating arrangements allow.
- Consider seating arrangements to maximise distance between people in the vehicle.
- Cleaning the car between journeys using standard cleaning products cleaning the door handles and other areas that people may touch.
- Ask the driver and passengers to wear a <u>face covering.</u>
- Limiting the time spent at garages, petrol stations and motorway services.
   Passengers should wash their hands (for at least 20 seconds) or sanitise before re-entering the vehicle.



## DURING RUGBY Activity



ACTION	Players	Coaches	Club Officials	Match Officials	Volunteers	First Aiders	Parents	Spectators
All activity should take place outdoors.	~	V	V	V	~	~	~	V
Only non-contact training permitted.	~	V	V	~	V	~	~	V
Maximum of 20 players per group.	~	~	~	~	V	~	~	~
Minimum half standard size rugby pitch per 20 player group.	~	V	~	V	V	~	~	V
Sessions should have regular breaks at a maximum of 15 minutes to ensure the ball and equipment can be cleaned and sanitised.	~	~	~	~	~	~	~	~
Players and coaches should remain socially distanced during breaks.	•	~	•	~	V	~	•	~
Total durations for training sessions must not exceed: 60 minutes for Under 7 & Under 8 and 75 minutes for Under 9 and above.	~	~	~	~	~	~	~	~
Everyone should refrain from touching their faces.	~	~	~	~	~	~	~	~



### **DURING BREAKS**

Anyone involved in rugby activity should maintain social distancing during all breaks in activity and post activity.

Players are advised to bring their own water bottles and towels that are clearly identified and stored away from others. Sharing of water bottles towels or clothing should always be avoided.

uring all	~	~	~	~	~	~	~	~	
clearly or clothing	~	~	~	~	~	~	~	~	-

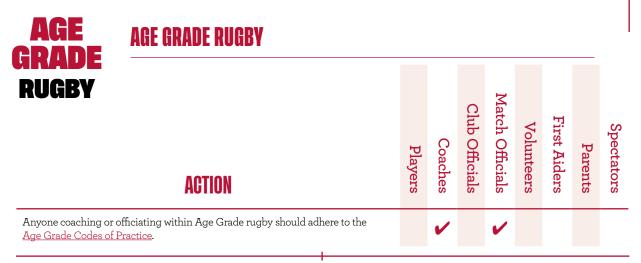




### **USE OF EQUIPMENT**

ACTION	Players	Coaches	Club Officials	Match Officials	Volunteers	<b>First Aiders</b>	Parents	Spectators
Equipment sharing should be minimised with only essential equipment shared at appropriate stages of return to play.	~	~	~	~	~	~	~	~
Contact training and match play are not permitted at Stage C.	~	~	~	~	~	V	~	~
Where possible, use temporary line markings to mark out pitches during this period to reduce the need for cones.	~	~	~	~	~	~	~	~
Cones should be put out and collected by the same person on each pitch; preferably by the coach.	~	~	~	~	~	~	~	~
Where possible, players should arrive in washed kit and take it home to wash.	~	~	~	V	~	~	~	V
If players need to wear bibs / vests for the activity, they should be allocated to a player at the start of the activity. Bibs / vests must <b>NOT</b> be shared between players during the activity. If the bibs / vests require collecting at the end of the activity, the person collecting the bibs/ vests must wash and sanitise their hands after doing so.	~	~	~	~	~	~	~	~
All bibs / vests must be cleaned after each use.	~	~	V	~	~	V	~	V
Pitch checks should be carried out by the coaches before the activity takes place including any goal post protectors.		~						
Goal post protectors should be cleaned after each activity.	~	~	~	V	~	~	~	V
Team water bottles should <b>NOT</b> be provided.	~	~	1	~	~	~	~	~
Strapping or tape should <b>NOT</b> be shared.	~	~	~	~	~	~	~	~
Any other equipment used should be cleaned after each individual use.	~	~	~	~	~	~	~	~
Where possible, more than one ball should be available for the activity.	~	~	~	~	~	~	~	V
Ensure the rugby ball is cleaned and sanitised before, during and after the activity.	~	~	~	•	~	~	~	~
The following processes should be followed: <ul> <li>Minimum of one bucket with clean water and soap.</li> </ul>								
<ul> <li>Towels to dry the balls on both sides of the field.</li> </ul>				~				
<ul> <li>Hand sanitiser for the person washing the balls.</li> <li>If there is no natural stoppage after a maximum period of 15 minutes, the coach or match official should temporarily call time off whilst the ball is cleaned or changed for a clean one.</li> </ul>		V	•	V	•	V	•	•







### WHEN RUNNING ACTIVITY

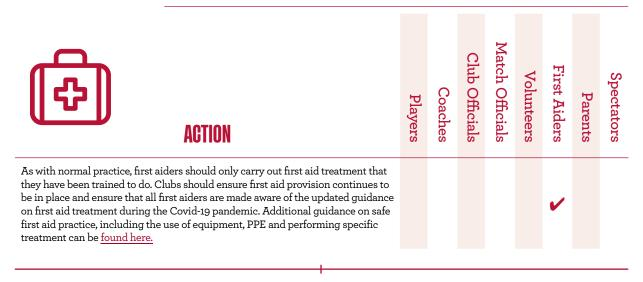
Complete the <u>coach Covid-19 risk assessment</u> before activity.	~	~	
Ensure the pitch area is correctly marked out and safe to use prior to activity with a minimum of half pitch per 20 player group.	~	~	
Consider how to instruct, demonstrate, observe and feedback to players in a way that adheres to social distancing guidance.	~	~	
Manage activity time so no periods of activity last more than 15 minutes without the ball being cleaned or changed for a clean one, and players cleaning and sanitising.	~	~	
Design sessions that follow the current guidance and regulations.	~	<b>v</b>	
Only use equipment relevant to the stage of the return to rugby roadmap for community activity.	~	~	
Remind participants to maintain social distancing in the transition between activities or during rest periods.	~	~	
Clean any equipment after each use.	~	~	
Refrain from shouting where possible.	~	~	



### WHEN OFFICIATING

Carry out any coin toss themselves.	~	
Carry only essential kit checks such as studs.	<b>v</b>	
Maintain social distancing if sanctioning is required.	<b>v</b>	
Consider using hand signals more to reduce the need to clarify any decisions.	<b>v</b>	
Refrain from shouting where possible.	<b>v</b>	
Whistles should not be shared.	<b>v</b>	

### **INJURY TREATMENT**







Parents/carers are permitted to observe a session at a distance from a safeguarding perspective but should observe social distancing guidelines.				~
Supporters, parents, and other spectators to remain socially distanced whilst attending events.				~
Numbers must comply with Government guidelines and the space available identified through the risk assessment.				~



## SESSION Design



## **SESSION DESIGN** -

#### ALL SESSIONS SHOULD CONTAIN THE FOLLOWING ELEMENTS:

#### **INJURY PREVENTION (SMALL GROUPS SOCIALLY DISTANCED)**

Use of the specific ACTIVATE injury prevention programme designed to comply with social distancing guidelines: <u>Ages 7-13 & Ages 14+</u>

#### **PREPARATION (SMALL GROUPS SOCIALLY DISTANCED)**

- Players introduced to a pulse raising warm up before main activity starts that involves twisting, turning, starting and stopping. Dynamic stretching of muscles should also be integrated into this section.
- Passing of a clean sanitised ball between small groups of players who are socially distanced.
- This activity must be non-contact and should comply with social distancing.

#### GAME ZONE/ SKILL ZONE (MAXIMUM 20 PLAYERS)

- Touch and Ready4Rugby are the only approved activities for training and match play.
- Maximum 15-minute continuous activity at any one time.
- All activity should be non-contact, comply with the risk exposure framework and RFU guidance referenced in the return to rugby roadmap.
- Equipment sharing should be kept to a minimum.
- Players should remain socially distanced during breaks and after a score.
- Team huddles should be avoided.
- Spitting and chewing gum should be avoided by all.

#### **CONCLUSION (SMALL GROUPS SOCIALLY DISTANCED)**

- Players should cool down by reducing their heart rate via a slow jog/walk with some static stretching.
- All players, coaches and match officials should be socially distanced throughout this.

### ADDITIONAL RESOURCES TO SUPPORT DURING ACTIVITY:

<u>Webinar</u> with registration and certificated completion for coaches, match officials and medics for each stage on the return to rugby roadmap.

Infographic outlining do's and don'ts for <u>coaches</u>, <u>players</u>, <u>match officials</u> and <u>first aiders</u>.



## AFTER RUGBY ACTIVITY

#### **HOSTING AFTER ACTIVITY**

ACTION	Players	Coaches	Club Officials	<b>Match Officials</b>	Volunteers	First Aiders	Parents	Spectators
The RFU reopening facilities guidance provides information on measures and procedures that clubs should have in place for hosting any after activity requirements for participants and others at the venue. This includes the use of hospitality facilities for post-game socialising including <u>bars, cellars and kitchens.</u>			v					



## **GUIDE RESOURCES**

#### **BELOW PROVIDES A LIST OF RESOURCES REFERENCED IN THIS GUIDANCE DOCUMENT:**

- <u>Age Grade Codes of Practice</u>
- <u>Covid-19 lead checklist</u>
- Covid-19 practical coaching risk assessment
- Covid-19 self-screening and test and trace club guidance

• <u>Government guidance for protective measures for out-of-school</u> settings during the Covid-19 outbreak

• <u>Government guidance on Covid-19 outbreak FAQs</u>: what you can <u>and can't do</u>

• <u>Government guidance on maintaining records of staff, customers</u> <u>and visitors to support NHS Test and Trace</u>

- Government guidance on NHS test and trace and how it works
- Government guidance on safer travel for passengers
- Government guidance on social distancing
- Government guidance on the phased return of sport and recreation
- Guidance on good personal hygiene before, during and after activity
- <u>Guidance on Ready4Rugby</u>
- · Guidance on RFU facilities reopening
- Guidance on safe first aid practice
- Guidance on Touch Rugby

- Infographic outlining do's and don'ts for <u>coaches, players,</u> <u>match</u> of<u>ficials and first aiders</u>
- NHS and PHE guidance on self-isolation
- Return to Community Rugby Roadmap
- Regulation 15 Age Grade Rugby
- <u>Regulation 21 Safeguarding</u>
- RFU Core Values
- RFU Covid-19 webpage
- RFU Insurance Centre
- <u>RFU Insurance Cover FAQs</u>
- RFU Safeguarding page on the England Rugby website
- Video guidance on injury prevention with social distancing guidelines for ages 7-13
- Video guidance on injury prevention with social distancing guidelines for ages 14+
- Webinar with registration and certificated completion for coaches, match officials and medics for each stage on the return to rugby roadmap



